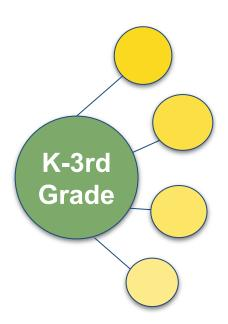
BONHAM ACADEMY PRINCIPAL SEARCH 2021 Student Survey Data





Bonham Strengths

Safe 40% Friends 20% Special classes 10%

Actions that Would Help Bonham Students

Safety rules 40% Help students behave 15% Make environment beautiful 35% Add more resources 10%

h li

Actions that Would Make Bonham Better

Clean the schools 35% Add special classes 20% Ensure students are safe/healthy 30% Add fun activities 15%

Change or Take Out of Bonham

Ensure everyone is equal 35% Add field trips 10% Improve the environment 20% Flexible dress code 10% Ensure students are respectful 20% Add time for fun activities 5%



Friendly teachers 45% Learning in classes 20% Special classes 15%

Actions that Would Help Bonham Students

Provide tutoring 30% Keep school building clean 10% Ensure students have fun as they learn 25% Ensure there are people to help students feel important/special 25% students with hard things 10%

Actions that Would Make Bonham Better

Listen to students' ideas 30% Enforce positive behavior 15% Enforce safety procedures 25% Make environment spacious (outdoors) 10%

Change or Take Out of Bonham

Improve the environment 20%
Improve outdoor play area
(basketball court) 20%

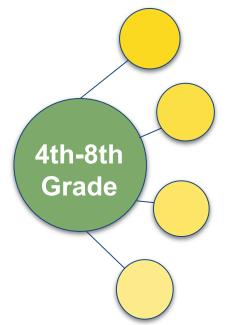
Be flexible with school hours
and days in school 15%

Add field trips & study hall 15%

Add safety procedures 15%

Add time for fun activities 10%

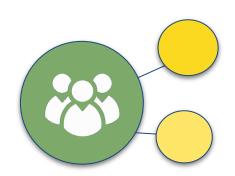
Add classes (cooking) 5%





BONHAM ACADEMY PRINCIPAL SEARCH 2021 Parent/Teacher Survey Data





Stakeholder Makeup

Teacher 65%
Parent/Guardian 20%

Faculty Member (Non-Teaching Position) 15%

Child / Student Grade Level

K - 3rd Grade **42%** 4th - 8th Grade **42%**

Special Programs 16%

h li

Expected Leader Competencies for Bonham Principal

